
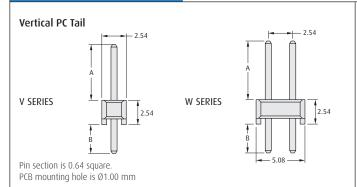
## **M20 Connectors**

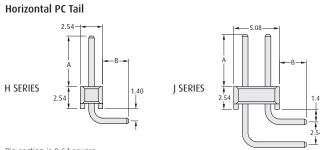
## **Pin Header Variants**

- ▶ Harwin offers the ultimate flexibility 'Standard Variant Pin Headers'. Use the order code below to create application-specific connectors.
- **▶** Contact technical@harwin.com for further information.
- ▶ Suitable for use with female connectors on pages 120 to 126.



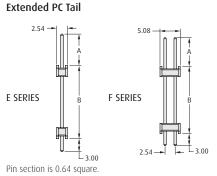
## TERMINATION STYLES

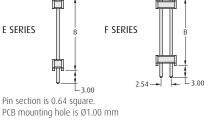


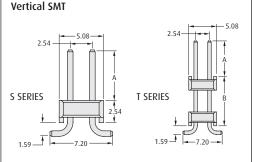


Pin section is 0.64 square. PCB mounting hole is Ø1.00 mm

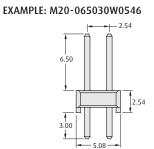
Max. B dimension is 6.00mm





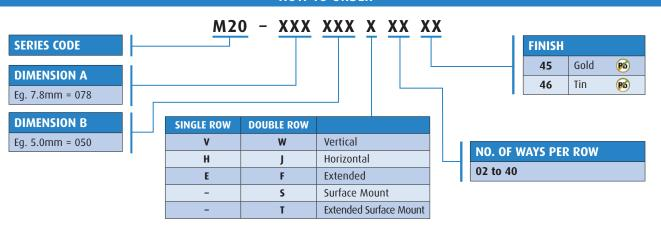


Pin section is 0.64 square. For PCB pad layout see page 131. S style only. B dimension is "0"



2.54mm Pitch vertical double row pin header with 5 pins per row and A dimension is 6.5 and B dimension is 3.0 in tin finish.

## **HOW TO ORDER**



All dimensions in mm.

www.harwin.com



















